
PANICKKER SWITCHGEAR



Outdoor Interruptor Switch TYPE FM



The outdoor interruptor switches contained in this list are designed for load breaking duties on feeder lines and ring main circuits or transformer circuits (in conjunction with HRC fuses or cut out fuses). They cover the rated voltage of 12/17, 5 kV up to 36 kV at rated currents of 200, 400 and 630 A. Different types are available the details of which will be provided on request.

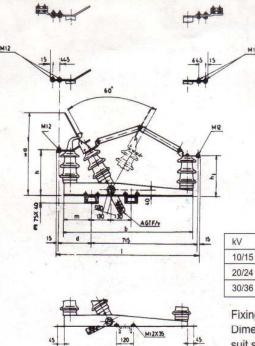
The electrical performance of the outdoor interruptor switches conforms to the IEC standards. The switch conforms to the specifications laid down by Rural Electrification Corporation and could be effectively used for trans- former control in rural electrification.

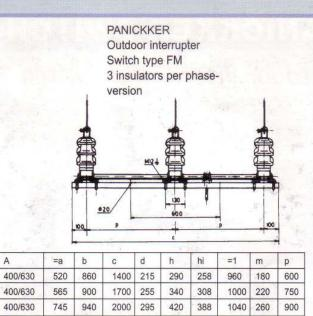
The switches are also available in 2 insulator per pole version for specific applications. The switches are mounted on square tubular mounting beam or channels and the whole assembly could be mounted on a single pole structure and is ideally suited for vertical mounting.

The switch also could be mounted horizontally for the purpose of sectionalising circuits. The construction is able to cope with a rugged outdoor mains operation and all climatic conditions. Other type of executions can be supplied on request.

rated volt- age U _n kV	type FM	rated nominal current I _n A	rated impulse withstand voltage U ₁ kV	rated 1 min power frequency withstand voltage U KV ₁ min	short- time with- stand current ^I th kA	mainly active load breaking capacity I ₁ A	closed loop breaking capacity I ₂ A	transfor. mer off load breaking capacity I ₃ A	single capacitor bank breaking capacity I ₄ A	line- charging breaking capacity I ₅ A	cable charging breaking capacity I ₆ A												
												12/17.5	12/17.5/400	400	95/110	38/45	16	16	100	10	10	10	10
												12/17.5	12/17.5/630	630	95/110	38/45	16	16	100	10	10	10	10
24	24/400	400	125/145	50/60	16	12	100	10	10	10	10												
24	24/630	630	125/145	50/60	16	12	100	10	10	10	10												
36	36/400	400	170/195	70/80	16	8	100	5	10	10	10												
36	36/630	630	170/195	70/80	16	8	100	5	10	10	10												

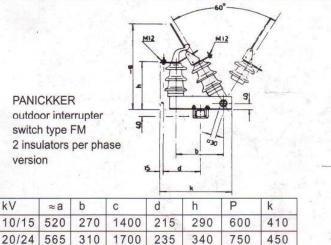
Technical Data





Fixing holes to customer's request Dimensions C and P adjustable to suit site conditions.

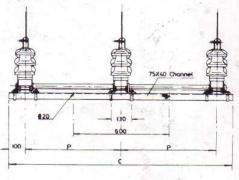
A



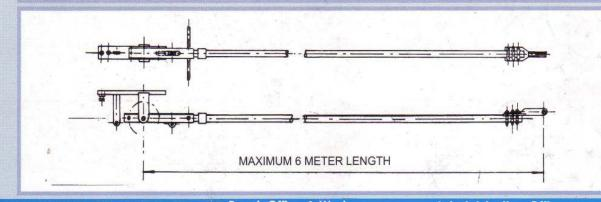
255

420

900



Fixing holes to customer's request Dimensions C and P adjustable to suit site conditions.



490

PANICKKER **SWITCHGEAR**

30/36

745

350

2000

ADDRESS:-NH4, THANDALAM POST, SRIPERUMBUDUR - 602105, TAMIL NADU. Email: sales@panickker.com URL: https://www.panickker.com